BARON EMERGING MARKETS FUND

December 31, 2021

Institutional Shares (BEXIX)



Portfolio Manager

Michael Kass joined Baron in 2007 as a portfolio manager and has 35 years of research experience. From 2003 to 2007, Michael was a managing principal of Artemis Advisors, which he formed to acquire the Artemis Funds, a long-short equity strategy he co-founded in 1998. From 1993 to 2003, he worked at ING as a director of proprietary trading and was named senior managing director and portfolio manager in 1996. From 1989 to 1993, he worked at Lazard Frères in investment banking. From 1987 to 1989, he worked at Bear Stearns as a corporate finance analyst. Michael graduated summa cum laude from Tulane University with a B.A. in Economics in 1987.

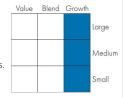
Investment Principles

- Long-term perspective allows us to think like an owner of a business
- Independent and exhaustive research is essential to understanding the long-term fundamental growth prospects of a business
- We seek open-ended growth opportunities, exceptional leadership, and durable competitive advantages
- Purchase price and risk management are integral to our investment process

Investment Strategy

The Fund invests primarily in emerging market companies of all sizes with significant growth potential. The Fund may invest up to 20% in companies in developed and frontier countries. Diversified.

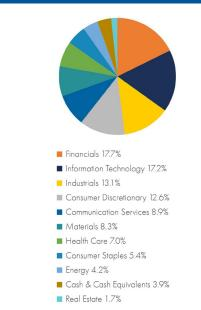
Retail and R6 Shares are also available for this Fund.



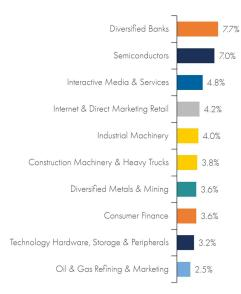
Portfolio Facts and Characteristics Inception Date December 31, 2010 Net Assets \$8.89. billion # of Issuers / % of Net Assets 100 / 96.1% Turnover (3 Year Average) 49.25% Active Share 75.9% Median Market Cap² \$14.30 billion Weighted Average Market Cap² \$107.57 billion As of FYE 12/31/2020 Institutional Shares **CUSIP** 06828M876 1.09% Expense Ratio

Top 10 Holdings % of Net Assets Taiwan Semiconductor Manufacturing 5.3 Company Ltd. Tencent Holdings Limited 38 3.2 Samsung Electronics Co., Ltd. 2.7 Bajaj Finance Limited Reliance Industries Limited 2.5 Glencore PLC 21 Alibaba Group Holding Limited 21 19 China Conch Venture Holdings Ltd. Han's Laser Technology Industry Group Co., 1.8 1.7 Sberbank of Russia PJSC 27.1 Total

GICS Sector Breakdown¹



Top GICS Sub-Industry Breakdown¹



Colors of Sub-Industry bars correspond to sector chart above.

Risks

Risks: In addition to the general stock market risk that securities may fluctuate in value, investments in developing countries may have increased risks due to a greater possibility of: settlement delays; currency and capital controls; interest rate sensitivity; corruption and crime; exchange rate volatility; and inflation or deflation. The Fund invests in companies of all sizes, including small and medium sized companies whose securities

BARON EMERGING MARKETS FUND

December 31, 2021

	Historical Performance (Calendar Year %)							
	MSCI EM IMI Growth Index							
2012 15.02 2.60	20.72							
2013 13.02 -2.00	0.10							
2014 3.75 -2.19	-0.15							
2015 - 10.97 - 14.92	- 10.51							
2016 4.08 11.19	5.84							
2017 40.63 37.28	44.70							
2018 -18.49 -14.58	-18.44							
2019 18.86 18.42	23.60							
2020 29.22 18.31	30.75							
2021 -6.07 -2.54	-5.50							

Performance Based Characteristics ³								
	3 Years	5 Years	10 Years					
Std. Dev. (%) - Annualized	20.36	17.49	15.61					
Sharpe Ratio	0.59	0.54	0.50					
Alpha (%) - Annualized	1.52	0.74	3.52					
Beta	1.06	1.01	0.88					
R-Squared (%)	93.53	91.63	85.86					
Tracking Error (%)	5.29	5.06	6.17					
Information Ratio	0.39	0.14	0.48					
Upside Capture (%)	104.34	99.08	92.39					
Downside Capture (%)	97.25	95.11	76.42					

	% of Net Assets		% of Net Assets
Emerging	89.9	Emerging (Cont'd)	
China	33.3	Poland	0.8
India	26.4	Indonesia	0.7
Russia	6.6	Peru	0.5
Taiwan	6.3	United Arab Emirates	0.2
Korea	5.5	Developed	6.2
Brazil	4.6	Hong Kong	2.4
Mexico	2.3	United Kingdom	2.1
Philippines	1.5	Japan	1.2
Hungary	1.2	United States	0.4
		Spain	0.1

Performance	Total Return (%)			Annualized Returns (%)				Cumulative Returns (%)		
	4th Q 2021	3rd Q 2021	2nd Q 2021	YTD	1 Year	3 Years	5 Years	10 Years	Since Inception 12/31/2010	Since Inception 12/31/2010
BEXIX-Institutional Shares	-4.06	-6.47	4.83	-6.07	-6.07	12.99	10.58	8.46	5.86	87.03
MSCI EM Index	-1.31	-8.09	5.05	-2.54	-2.54	10.94	9.87	5.49	3.05	39.19
MSCI EM IMI Growth Index	-1.48	-9.97	5.17	-5.50	-5.50	15.16	12.51	7.49	4.64	64.69
Morningstar Diversified Emerging Mkts Category Average	-1.19	-6.79	5.47	0.38	0.38	12.42	10.00	5.78	N/A	N/A

BY SUB-INDUSTRIES ¹			BY HOLDINGS					
Top Contributors	Average Weight(%)	Contribution(%)	Top Contributors	Average Weight(%)	Contribution(%)			
Semiconductors	6.16	0.57	Han's Laser Technology Industry Group Co., Ltd	1.30	0.48			
Industrial Machinery	3.71	0.41	Taiwan Semiconductor Manufacturing Company Ltd.	4.56	0.32			
Technology Hardware, Storage & Peripherals	2.91	0.19	Will Semiconductor Co., Ltd.	0.79	0.21			
Diversified Metals & Mining	3.31	0.19	Samsung Electronics Co., Ltd.	2.91	0.19			
Hypermarkets & Super Centers	1.30	0.15	Zhejiang Dingli Machinery Co., Ltd.	1.40	0.18			
Top Detractors	Average Weight(%)	Contribution(%)	Top Detractors	Average Weight(%)	Contribution(%)			
Internet & Direct Marketing Retail	4.07	-0.98	Alibaba Group Holding Limited	2.24	-0.46			
Diversified Banks	7.45	-0.67	Zai Lab Limited	0.89	-0.43			
Life Sciences Tools & Services	2.74	-0.48	Ozon Holdings PLC	0.67	-0.36			
Biotechnology	1.05	-0.45	Bajaj Finance Limited	2.96	-0.28			
Interactive Media & Services	4.45	-0.32	Hanazhou Tiaermed Consultina Co., Ltd.	0.85	-0.26			

The performance data quoted represents past performance. Past performance is no guarantee of future results. The investment return and principal value of an investment will fluctuate; an investor's shares, when redeemed, may be worth more or less than their original cost. The Adviser reimburses certain Baron Fund expenses pursuant to a contract expiring on August 29, 2032, unless renewed for another 11-year term and the Fund's transfer agency expenses may be reduced by expense offsets from an unaffiliated transfer agent, without which performance would have been lower. Current performance may be lower or higher than the performance data quoted. For performance information current to the most recent month end, visit www.BaronFunds.com or call 1-800-99BARON. Investors consider the investment objectives, risks, charges, and expenses of the Fund carefully before investing. The prospectus and summary prospectus contain this and other information about the Fund and can be obtained from the Fund's distributor, Baron Capital, Inc., by calling 1-800-99BARON or visiting www.BaronFunds.com. Please read them carefully before

- 1 Industry sector or sub-industry group levels are provided from the Global Industry Classification Standard ("GICS"), developed and exclusively owned by MSCI, Inc. ("MSCI") and Standard & Poor's Financial Services LLC ("S&P"). All GICS data is provided "as is" with no warranties. The Adviser may have reclassified/classified certain securities in or out of a sub-industry. Such reclassifications are not supported by S&P or MSCI.
- 2 Source: FactSet PA and BAMCO.
- 3 Source: FactSet SPAR. Except for Standard Deviation and Sharpe Ratio, the performance based characteristics above were calculated relative to the Fund's benchmark The Fund may not achieve its objectives. Portfolio holdings may change over time.

Definitions (provided by BAMCO, Inc.): The indexes cited are free float-adjusted market capitalization indexes. The MSCI EM (Emerging Markets) Index Net USD is designed to measure equity market performance of large and mid-cap securities across 23 Emerging Markets countries. MSCI is the source and owner of the trademarks, service marks and copyrights related to the MSCI Indexes. MSCI is a trademark of Russell Investment Group. The indexes and the Fund include reinvestment of dividends, net of foreign withholding taxes, which positively impact the performance results. The indexes are unmanaged. Index performance is not Fund performance; in a fund performance;

This information does not constitute an offer to sell or a solicitation of any offer to buy securities by anyone in any jurisdiction where it would be unlawful under the laws of that jurisdiction to make such offer or solicitation. This information is only for the intended recipient and may not be distributed to any third party.

Not bank guaranteed, may lose value, not FDIC insured.

BAMCO, Inc. is an investment adviser registered with the U.S. Securities and Exchange Commission (SEC), Baron Capital, Inc. is a broker-dealer registered with the SEC and member of the Financial Industry Regulatory Authority, Inc. (FINRA)